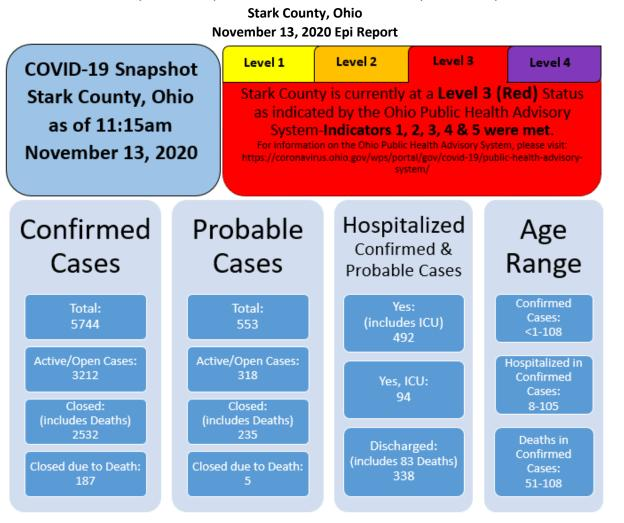


Alliance City Health Department Massillon City Health Department

Canton City Public Health Stark County Health Department



All data contained is preliminary and is subject to change as more information is reported to Ohio Department of Health (ODH). Data presented in this document is based on data as of 11.13.2020 11:15am (for Stark County data) and/or 2:00pm (for Ohio data). Cases from previous days are likely to change as more information is entered. Caution should be exercised as data is subject to change. Numbers may differ from ODH depending on time data was accessed.

For questions regarding this report, please contact: Amanda Archer, MPH <u>aarcher@cantonhealth.org</u> Jessica Boley, RD, LD <u>jboley@cantonhealth.org</u> Chelsea Sadinski, MPH <u>SadinskiC@starkhealth.org</u>







Page.

A joint collaboration between Stark County Public Health Agencies Final 11.13.2020

Stark County Epi Situational Report - COVID-19 Table 1 as of: 11/13/2020 2:00PM

Next report scheduled: 11/17/2020

Cases Reported to Stark LHDs			
Data as of 11.13.2020 11:15			
Positive/Confirmed	5744		
Hospitalized	486	8.46%	
ICU Admissions	91	1.58%	
Deaths in Confirmed			
Cases	187	3.26%	
Probable Cases	553		
Deaths in Probable			
Cases	5		

Cases Reported to ODH			
Data as of 11.13.2020 14:00			
Positive/Confirmed	267,338		
Hospitalized*	21,856	8.18%	
ICU Admissions*	4164	1.56%	
Deaths in Confirmed			
Cases	5354	2.00%	
Probable Cases 15,190			
Deaths in Probable			
Cases	346		

*Hospitalized & ICU includes confirmed & probable

Descriptive Statistics for Stark County Confirmed Cases

Gender			
	Confirmed Cases		Deaths
Male	2473	43.1%	96
Female	3218	56.0%	91
Unknown	53	0.9%	0
Total	5744		187

Ethnicity			
	Hispanic	Non-Hisp	Unknown*
Count	181	3260	2303
%	3%	57%	40%

Race					
		Asian/Pacific			
	White	Black	Islander	Other	Unknown*
Count	3541	497	28	206	1472
%	62%	9%	0%	4%	26%
*Unknown counts includes refused to answer responses					

Illness Information for Stark County Confirmed Cases-Cumulative Counts

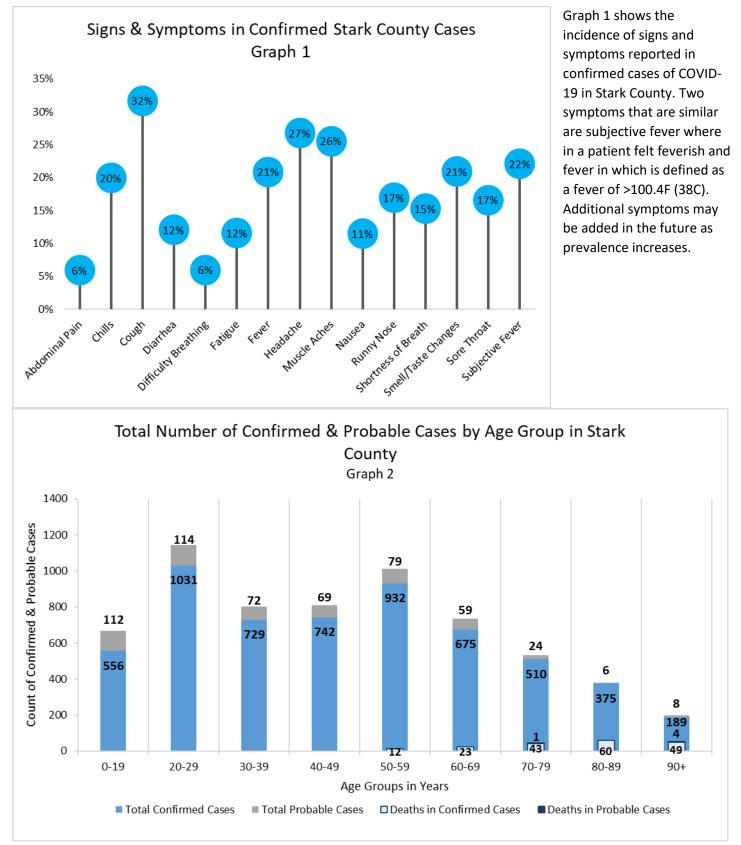
Hospitalized			
Yes	486	8.5%	
No	5221	90.9%	
Unknown	37	0.6%	

If hospitalized, in ICU?		
Yes	91	19%
No	395	81%

Pre-existing Conditions		
Yes	1775	31%
No	3969	69%

Discharged from Hospital		
ICU	65	
Other	273	
Some cases m to death.	nay be disc	harged due

 ${}^{Page}2$

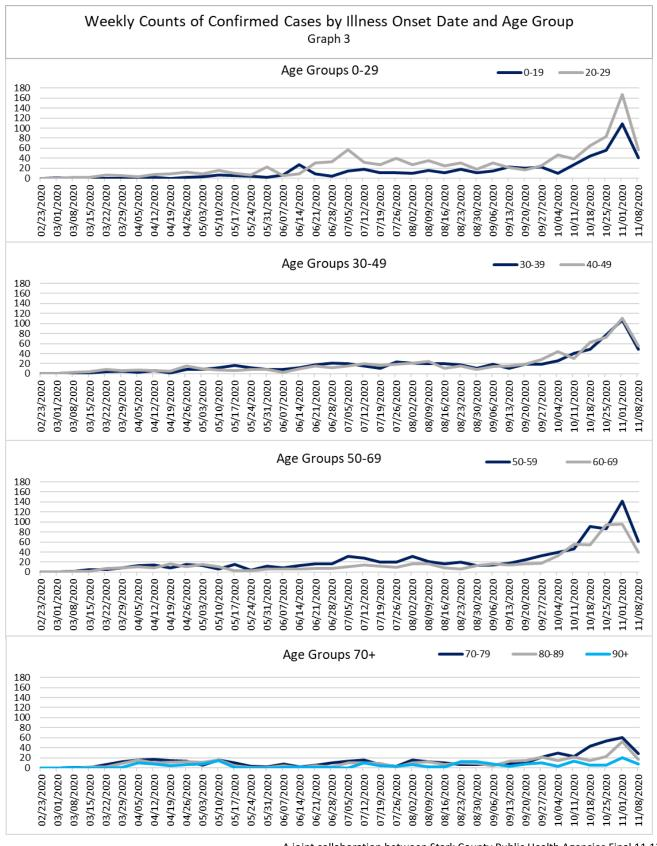


Graph 2 shows the cumulative number of laboratory-confirmed and probable cases and deaths in those cases by age group. There are ten probable cases and five confirmed cases in which date of birth is currently unknown and not shown in graph above.

A joint collaboration between Stark County Public Health Agencies Final 11.13.2020

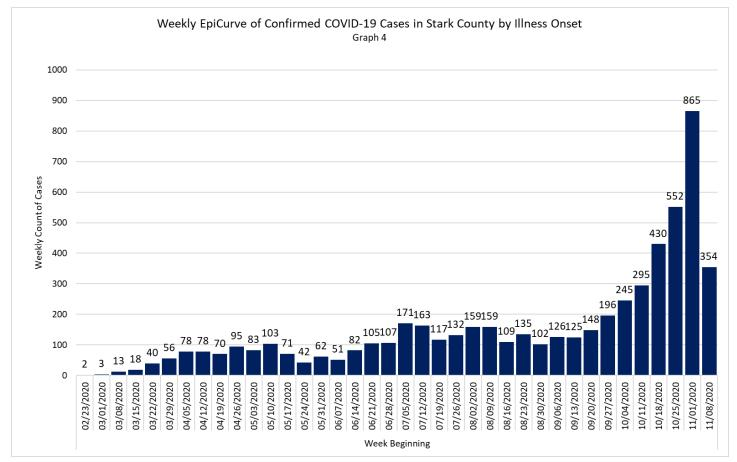
Page 3

Graph 3 shows a breakdown of confirmed cases by week by age groups. There are ten probable cases and five confirmed cases in which date of birth is currently unknown and not shown in graph below. As with all data contained in this report, caution is advised when looking at the past 2-3 weeks of data due to delays in testing results.



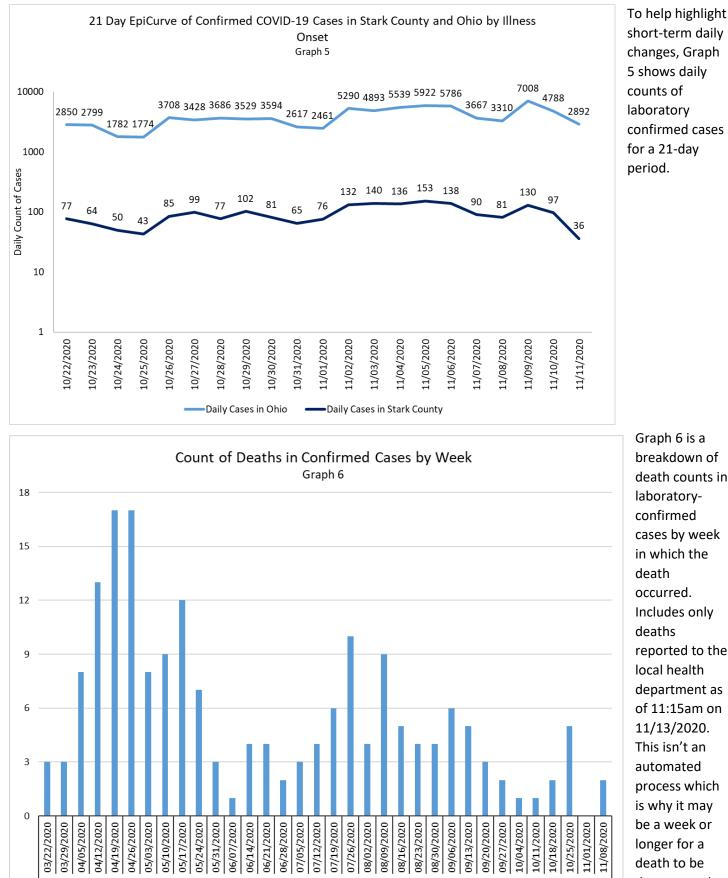
A joint collaboration between Stark County Public Health Agencies Final 11.13.2020

 $P_{age}4$



Graph 4 shows the EpiCurve which displays the total number of laboratory-confirmed cases per week, based on the illness onset date for Stark County. If the illness onset date is not available, the earliest known date is utilized, which could include the date the specimen was collected, the date of the test results or the date reported to the local health department. Counts will change as additional information is collected. Stark County's first confirmed case reported an illness onset date of 2/25/2020. This data only includes data up until 11:15 am on 11/13/2020.

Page5

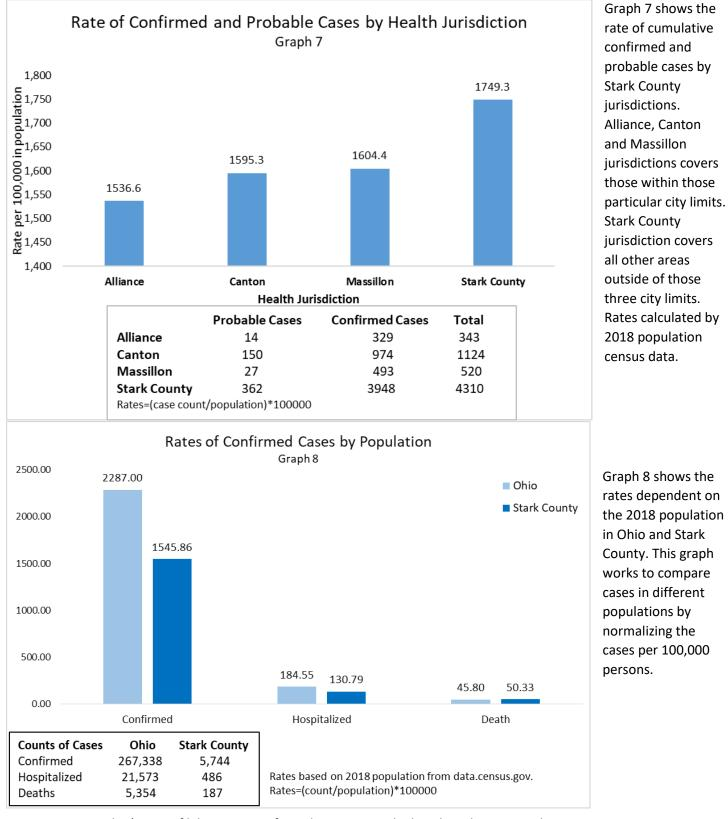


Week Beginning

Graph 6 is a

breakdown of death counts in laboratoryconfirmed cases by week in which the Includes only reported to the local health department as of 11:15am on 11/13/2020. This isn't an automated process which is why it may be a week or longer for a death to be documented.

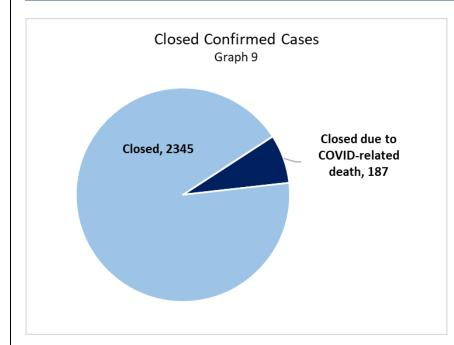
A joint collaboration between Stark County Public Health Agencies Final 11.13.2020



- Ohio's rate of laboratory confirmed cases is 1.5x higher than those in Stark County.
- Ohio's rate of laboratory confirmed cases who require hospitalization is 1.4x higher than Stark County's rate.
- Stark County's rate of death due to COVID-19 complications is 1.1x higher than Ohio's rate.

A joint collaboration between Stark County Public Health Agencies Final 11.13.2020

Page

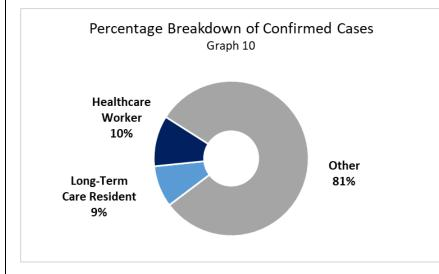


Graph 9 is the counts of confirmed cases closed or closed due to death. Stark County has a total of 2532 cases closed of which 187 (7.4%) are due to death.

Cases can be closed for the following reasons:

- The person passed away. Can be either COVID-related or not COVID-related.
- Symptoms have resolved in that case.

• The person is no longer being followed by the local health department.



Confirmed Cases Linked to a Known Cluster

Graph 11

No, 4679

Yes,

1065

Graph 10 shows a breakdown of categories in confirmed cases. Healthcare workers account for 10% of the confirmed cases while long-term care residents account for 9% of confirmed cases. The remaining 81% do not belong in either of those categories. The percentages are based off of those that were affirmatively indicated to be either a healthcare worker or long-term care resident.

A cluster is defined as 2 or more cases with a common time and place of exposure. In Stark County, commonly these are work place, congregate living or family event/party settings. Additionally, cases that were exposed to original case members of the cluster and they subsequently became ill are also then linked to the original cluster.



A joint collaboration between Stark County Public Health Agencies Final 11.13.2020

Background from www.cdc.gov: Coronavirus disease 2019 (COVID-19) is a respiratory illness that can spread from person to person. The virus that causes COVID-19 is a novel coronavirus that was first identified during an investigation into an outbreak in Wuhan, China.

Confirmed

• Meets confirmatory laboratory evidence. NOTE: Asymptomatic infections are reportable as confirmed cases.

Probable

• Meets clinical criteria AND epidemiologic linkage with no confirmatory laboratory testing performed for SARS-CoV-2; OR

• Meets presumptive laboratory evidence AND either clinical criteria OR epidemiologic linkage; OR

• Meets vital records criteria with no confirmatory laboratory evidence for SARS-CoV2.

Counts and rates are based on date of illness onset. If onset date is unknown, the earliest known date is utilized. Any rates based on counts less than 10 are considered unreliable and caution should be exercised when interpreting. Due to testing restrictions, data may be skewed. Report compiled by Canton City Public Health.

Data is sourced from: coronavirus.ohio.gov, ODH data warehouse, and census.gov. "These data were provided by the Ohio Department of Health. The Department specifically disclaims responsibility for any analyses, interpretations or conclusions."

For information regarding test priorities, please visit: <u>https://coronavirus.ohio.gov/static/docs/COVID-19-Testing-</u> <u>Guidance.pdf</u>

For information regarding testing sites, please visit: <u>https://coronavirus.ohio.gov/wps/portal/gov/covid-19/testing-ch-centers/</u>

For more information on long-term care facilities including breakdown by facility and by resident/staff, please visit: https://coronavirus.ohio.gov/wps/portal/gov/covid-19/dashboards/long-term-care-facilities/cases https://coronavirus.ohio.gov/wps/portal/gov/covid-19/dashboards/long-term-care-facilities/cases

For information on Restart Stark, including guidance and resources for Stark County, please visit: <u>https://coronavirus-response-stark-county-resources-starkcountyohio.hub.arcgis.com/</u>

For information on the Ohio Public Health Advisory System, please visit: https://coronavirus.ohio.gov/wps/portal/gov/covid-19/public-health-advisory-system/

For information on testing Statewide, please visit: <u>https://coronavirus.ohio.gov/wps/portal/gov/covid-19/dashboards/key-metrics/testing</u>